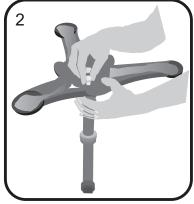
Brafab

Outstanding Outdoor Spaces



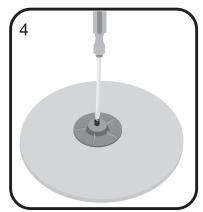
Installation instructions for the round marble tables.



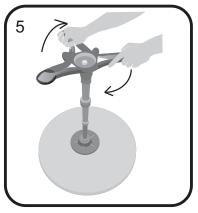
Hold your foot against a table leg with one hand and insert the bolt with the other.



Tighten the bolt with a spanner.



Attach the other screw on the desk with a screwdriver.



Fit the feet and legs on the table by turning them around clockwise.



Check that the table top securely.

